

### **Key features**

embedded Intel® Celeron® M or Core $^{\mathsf{m}}$  2 Duo CPU

small footprint and rugged construction

native GigE Vision® and IEEE-1394 IIDC support

acquire from analog and digital video sources such as NTSC, PAL and Camera Link®

connect external equipment using Ethernet, IEEE 1394, RS-232/485, USB or general purpose digital I/Os

archive video with integrated mass storage

pre-installed with Microsoft® Windows® XP Embedded (XPe)

includes components to create custom XPe images

develop applications using standard Microsoft® development tools and Matrox Imaging Library (MIL)

# Industrial imaging platform

Matrox 4Sight X is an industrial imaging platform featuring Intel® single/multi-core CPU. Carefully selected embedded components ensure long term availability, making it ideal for OEMs looking to maximize their return on investment. The combination of Matrox 4Sight X hardware with Matrox Imaging Library (MIL) software ensures interoperability and time to market.

#### Strong imaging performance

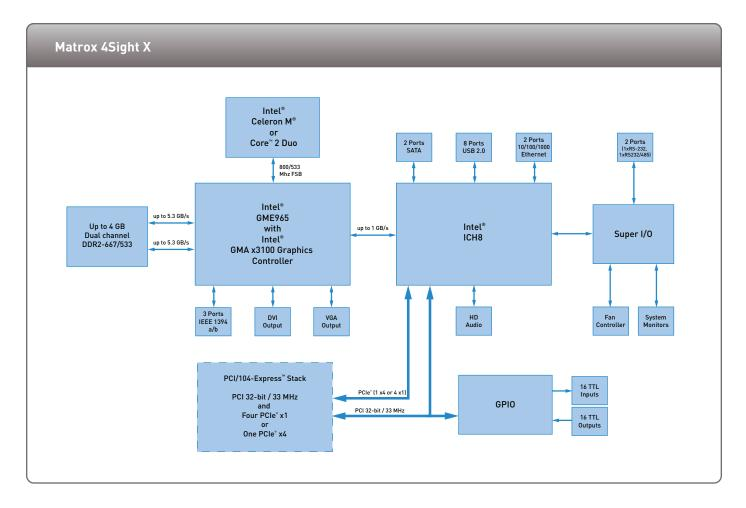
Featuring an Intel® Celeron® M or Intel® Core™ 2 Duo processor, the Matrox 4Sight X provides enough power to handle mainstream imaging applications. Capable of supplying vast amounts of image data to the system for processing, the PCIe® x4 connectivity of PCI/104-Express™ provides the bandwidth required to keep pace with today's high resolution and frame rate cameras.

### Designed for embedded imaging

The small size of the Matrox 4Sight X makes it easy for OEMs to incorporate it into their systems. System health monitors including temperature, voltage and fan speed, allow the Matrox 4Sight X to detect and report errors and failures.

Pre-loaded with Microsoft® Windows® XP Embedded (XPe), the Matrox 4Sight X provides a more stable and secure software operating environment than Windows® XP Professional. The ability to remove unnecessary operating system components allows XPe to occupy a smaller memory footprint and protects it against malicious code. The enhanced write filter (EWF) available with XPe makes the Matrox 4Sight X more resilient by preventing data from being written to the hard disk thereby preserving the validated known good configuration. Furthermore, EWF enables the use of optional flash disks, removing the need for rotating media.





#### Designed for embedded imaging (cont.)

Matrox Imaging not only carefully selected each component in the Matrox 4Sight X to ensure product availability in excess of five years, but also exercises strict change control to provide consistent supply. Longevity of stable supply lets OEMs achieve maximum return on the original investment without incurring the additional costs associated with the repeated validation of the constantly-changing mainstream commercial platforms.

#### Industrial strength

Modern manufacturing demands equipment that moves faster and works harder, but this subjects the equipment to more shock and vibration. Matrox 4Sight X is designed to ensure reliability and up-time in the most demanding environments. Shock and vibration can corrupt data coming through the connectors of mainstream commercial platforms, but Matrox 4Sight X protects the system's integrity with features such as memory with latching connectors, soldered CPU, embedded PCI/104-Express™ expansion slots and latching/screw-down I/O connectors.

The Matrox 4Sight housing is made of 1.2mm thick, cold rolled steel, which can withstand routine abuse. The chassis design and fan ensure adequate cooling by channeling airflow throughout the Matrox 4Sight X, allowing the highest levels of computing performance throughout the entire standard temperature range. Moreover, adaptive fan control minimizes power requirements and noise.

## **Extensive connectivity**

Communicating results outside the box is an integral part of any imaging system, so connecting to modern and legacy equipment in the field requires the right interfaces. With Gigabit Ethernet, IEEE 1394a/b, RS-232/485, USB 2.0 and digital I/Os, the Matrox 4Sight X can directly interact with critical process automation devices. With the ability to host up to three PCI-104 or PCI/104-Express™ expansion modules, the Matrox 4Sight X lets OEMs create systems flexible enough to meet their evolving needs. Dual head display capability on the Matrox 4Sight X allows the creation of a rich human-machine interfaces (HMIs) whereby the finest details are clearly communicated to the operator.

# Matrox 4Sight X front and back

# Matrox 4Sight X >>> Auto Store Actor Store Auto Stor

- 1. Auxiliary I/Os
- 2. 10/100/1000 Mbit Ethernet
- 3. USB 2.0 ports
- 4. Analog VGA output
- 5. Digital VGA (DVI-D) output

# Back



- 7. Power switch
- 8. Audio Input
- 9. Audio Output
- 10. Serial Port 1
- 11. Serial Port 2
- 12. IEEE 1394b Ports
- 13. Power Input
- 14. Status LEDs

## All encompassing video capture and more

There have never been so many ways of transmitting video: analog, Gigabit Ethernet, IEEE 1394 and USB. The Matrox 4Sight X supports them all, either directly or through add-on Matrox frame grabber modules. The Matrox 4Sight X provides the broad camera support needed to handle the majority of applications.

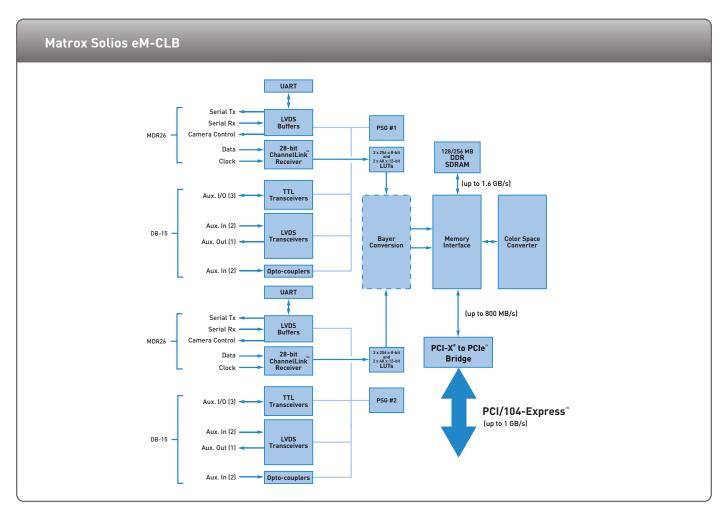
## Camera Link® acquisition

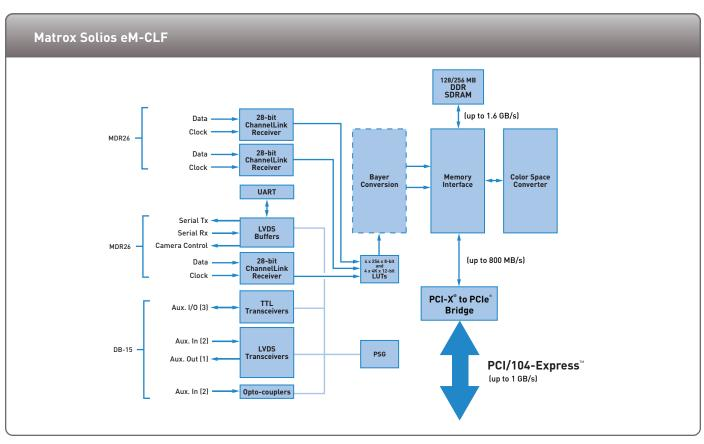
Taking full advantage of the PCI/104-Express™ capability, the optional Matrox Solios eM-CL expansion module provides connectivity to the highest-performance multi-megapixel area and line scan Camera Link® cameras on the market. The module is available in either dual Base/single Medium configuration (Matrox Solios eM-CLB) featuring power over Camera Link® (PoCL with SafePower) or single Medium/Full configuration supporting up to 10-taps (Matrox Solios eM-CLF).

An extensive set of general purpose inputs and outputs (GPIOs) on the module lets Matrox 4Sight X synchronize image acquisition with external events (i.e., triggers and strobes) and communicate with process automation devices. Onboard image reconstruction, look-up tables (LUTs) and optional Bayer conversion offload laborious pre-processing tasks, and allow the embedded host processor to handle more valuable tasks.

## IEEE 1394, USB and GigE Vision® interfaces

IEEE 1394a/b, hi-speed USB and GigE Vision® have made a major impact on the imaging industry. Matrox 4Sight X embraces these technologies by providing integral support for these interfaces with every system. Software applications acquire images over these interfaces using the IEEE 1394 IIDC and GigE Vision® support provided in the Matrox Imaging Library (MIL) or through third-party application programming interfaces (APIs), which comfortably coexist with the rest of MIL.



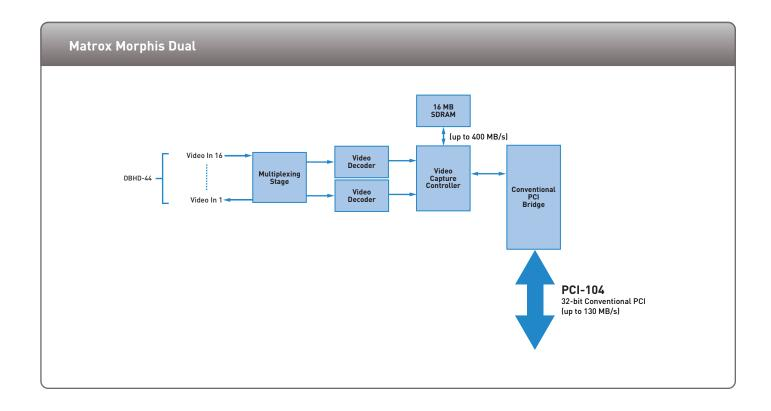


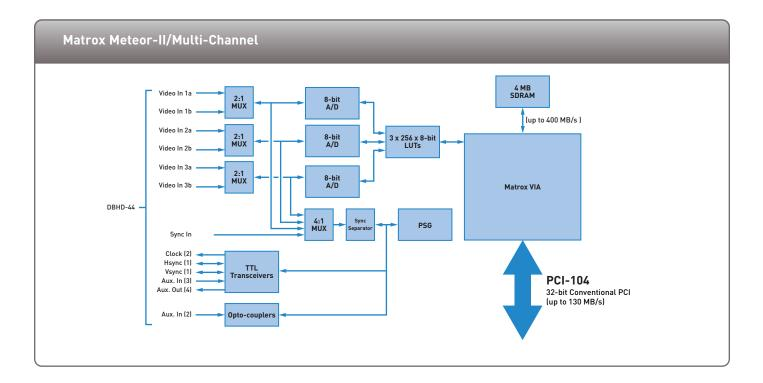
#### Analog capture

The Matrox 4Sight X offers optional expansion modules for both standard (NTSC/PAL) and non-standard analog video. With two independent standard video decoders working in tandem, the Matrox Morphis Dual expansion module can rapidly switch between up to 16 standard video sources. See the Matrox Morphis datasheet for more information.

The Matrox 4Sight X is also available with the optional Matrox Meteor-II/Multi-Channel expansion module for capturing from standard or variable analog monochrome or component RGB frame scan sources.

The Matrox Meteor-II/Multi-channel specifically supports acquisition from interlaced or progressive scan component RGB cameras and single or dual-channel progressive scan monochrome cameras. An extensive set of general purpose inputs and outputs (GPIOs) on the module lets Matrox 4Sight X synchronize image acquisition with external events (i.e., triggers and strobes) and communicate with process automation devices.





## **Software Environment**

## Microsoft® Windows® XP Embedded

Matrox 4Sight X is pre-loaded with Windows® XP Embedded [XPe], which provides the same user interface, reliability, performance, security, networking and remote management capabilities as Windows® XP Professional but with a lower licensing cost and longer term availability and support. Programming under XPe is done using the standard Windows® API and consists of a crossplatform environment (i.e., PC linked to Matrox 4Sight X through Ethernet). Matrox 4Sight X can also run Windows® XP Professional and Windows® Vista (32-bit and 64-bit).

# Field-proven application development software

Matrox 4Sight X is supported by the Matrox Imaging Library (MIL), a comprehensive collection of software tools for developing industrial imaging applications. MIL features interactive software and programming functions for image capture, processing, analysis, annotation, display and archiving. These tools are designed to enhance productivity, thereby reducing the time and effort required to bring your solution to market. Refer to the MIL datasheet for more information.

# **Specifications**

#### Motherboard

- EBX form factor (8" x 5\%" or 20.32 cm x 14.61 cm)
- Intel® GME 965 chipset
- Intel® x3100 GPU
  - up to 256 MB of shared memory
- two (2) 200-pin DDR2-667/533 S0-DIMM slot (dual channel)
- dual-head graphics support
  - one (1) DVI display output
    - DVI-D 1.0 compliant
    - Up to 1600 x 1200 @ 60 Hz
  - one (1) RGB (VGA) display output
    - Up to 2048 x 1536 @ 60 Hz
- three (3) bilingual (9/4-pin) IEEE-1394b ports
- two (2) Gigabit Ethernet ports (10/100/1000)
- eight (8) USB 2.0 ports
  - four (4) external
  - four (4) internal
- two (2) SATA 2.0 ports
- two (2) serial ports
  - one (1) RS-232
  - one (1) RS-232/RS-485
- one (1) 20-bit stereo audio input and 24-bit output
- thirty-two (32) auxiliary I/O's
  - TTL compatible
  - sixteen (16) inputs
    - up to 9 V tolerant
  - sixteen (16) outputs (open collector)
    - 100mA max. @ 5 to 24VDC
    - compatible with OPTO 22 Snap I/O and G4 series
- PCI/104-Express™ expansion
  - one (1) x4 or four (4) x1 PCle™
  - one (1) Conventional PCI 32-bit, 33 MHz bus

# **CPU** options

- Intel® Celeron® 550
  - 2.0 GHz
  - 533 MHz front side bus
  - 1 MB L2 cache
- Intel® Core® 2 Duo (T7500)
  - 2.2 GHz
  - 800 MHz front side bus
  - 4 MB L2 cache

# **Memory options**

- 1 GB Dual-channel DDR2-667
- 2 GB Dual-channel DDR2-667
- 4 GB Dual-channel DDR2-667

## Hard disk

• 250 GB SATA disk drive

# **Specifications** (Cont.)

#### Chassis

- material
  - 1.2 mm (0.048") cold rolled steel
- cooling
  - integrated 42 CFM fan
- dimensions
  - length: 20.828 cm (8.200")
  - width: 18.415 cm (7.250")
  - height: 8.387 cm (3.302")
- mounting
  - four (4) x #6-32 UNC x 0.125" (3.2 mm) deep
- expansion
  - up to three (3) PCI-104™, PCIe/104™ or PCI/104-Express™ modules
  - one (1) removable expansion I/O bracket

#### Power

- · latching power connector
- 12 to 24 V<sub>DC</sub> input
- 65-120 Watts

## Power supply

- · latching connection
- 100-240 V<sub>AC</sub> input
- 12 V<sub>nc</sub> @ 8.3A (100W)

#### **Environmental information**

- $10^{\circ}$  C (50° F) to 50° C (122° F) operating temperature
- $-40^{\circ}$  C ( $-40^{\circ}$  F) to 85° C (185° F) storage temperature
- up to 90% (non-condensing) relative humidity

# Certifications

- FCC part 15 class A
- · CE class A
- RoHS-compliant
- EN55022:2006 class A
- EN61000-3-2:2006 class D
- EN61000-3-3:1995/A2:2005
- EN55024:1998/A2:2003
- EN60721 3M5 operating (industrial vibration)

## Operating system

- pre-loaded with Microsoft® Windows® XP Embedded
- supports Microsoft® Windows® XP Professional

# Specifications Matrox Solios eM-CLB/eM-CLF


#### Hardware

- PC/104-Express™ form factor
  - x4 PCle® host interface
- 128/256/512 MB of DDR SDRAM
- two (2) independent Base Camera Link® ports (eM-CLB)
  - PoCL (Power over Camera Link®) with SafePower support
- one (1) Medium Camera Link® port
- one (1) Full Camera Link® port (eM-CLF)
  - 10-tap support
- 20 MHz to 85 MHz clock
- serial port(s) mapped as PC COM port(s)
- supports frame and line scan sources
- · on-board image reconstruction
- on-board color space conversion
- support for optional on-board Bayer conversion
- two (2) 256 x 8-bit look-up tables (LUTs) per port
- two (2) 4K x 12-bit look-up tables (LUTs) per port
- three (3) TTL configurable auxiliary I/Os per port
- two (2) LVDS auxiliary inputs per port
- one (1) LVDS auxiliary output per port
- two (2) opto-isolated auxiliary inputs per port
- support for one (1) quadrature rotary encoder per port

# **Specifications Matrox Morphis Dual**

#### Hardware

- PCI-104 form factor
- conventional PCI 32-bit, 33 MHz host bus interface
- · 16 MB of DDR SDRAM
- sixteen (16) CVBS or eight (8) Y/C standard video channels
  - NTSC/PAL/RS-170/CCIR
- dual (2) video decoder architecture
  - supports ultra-fast channel switching
  - simultaneous capture from two (2) independent video sources
- square pixel digitization
- controllable AGC (automatic gain control)

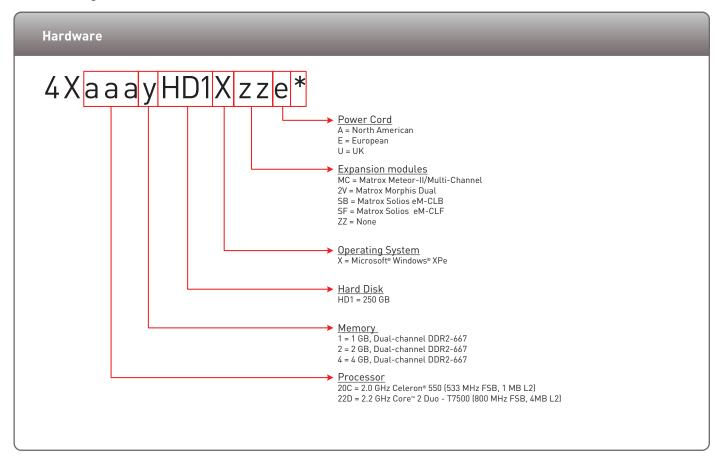


# Specifications Matrox Meteor-II/Multi-Channel

#### Hardware

- PCI-104 form factor
- conventional PCI 32-bit, 33 MHz host bus interface
- 4 MB of SDRAM
- three (3) channel non-standard analog acquisition
- connect and switch between up to two (2) RGB or up to 6 monochrome sources
- 5 MHz to 30 MHz sampling rate
- 8-bit ADC
- 47 dB SNR
- Pixel jitter of +/- 1.5ns
- Variable gain amplifier
- 10 MHz input low pass filter
- adjustable ADC references
- three (3) 256 x 8-bit look up tables (LUTs)
- two (2) TTL clock outputs
- one (1) TTL Hsync I/O
- one (1) TTL Vsync I/O
- three (3) TTL auxiliary inputs
- four (4) TTL auxiliary outputs
- two (2) Opto-isolated auxiliary inputs

# **Ordering Information**



## Software

Refer to MIL datasheet.

Contact Matrox Imaging or your local representative for more information.

#### Corporate headquarters:

Matrox Electronic Systems Ltd. 1055 St. Regis Blvd. Dorval, Quebec H9P 2T4 Canada Tel: +1 [514] 685-2630

Tel: +1 (514) 685-2630 Fax: +1 (514) 822-6273

