
Matrox Imaging Library 9

Release 2 with Processing Pack 2



Machine vision, image analysis and medical imaging software development kit



Overview

Industrial imaging tools

Matrox Imaging Library (MIL) is a comprehensive collection of software tools for developing machine vision, image analysis and medical imaging software applications. MIL includes tools for every step in the process: from application feasibility, to prototyping, through to development and ultimately deployment.

The toolkit features interactive software and programming functions for image capture, processing, analysis, annotation, display and archiving. These tools are designed to enhance productivity, thereby reducing the time and effort required to bring your solution to market.

Image capture, processing and analysis operations have the accuracy and robustness needed to tackle the most demanding applications. These operations are also carefully optimized for speed to address the severe time constraints encountered in many applications.

Benefits

Solve applications rather than develop underlying tools by leveraging a toolkit with a 15-year history of reliable performance

Tackle applications with utmost confidence using field-proven tools for analyzing, locating, measuring, reading, and verifying

Harness the full power of today's hardware through optimizations exploiting SIMD, multi-core CPU, multi-CPU, GPU¹ and FPGA technologies

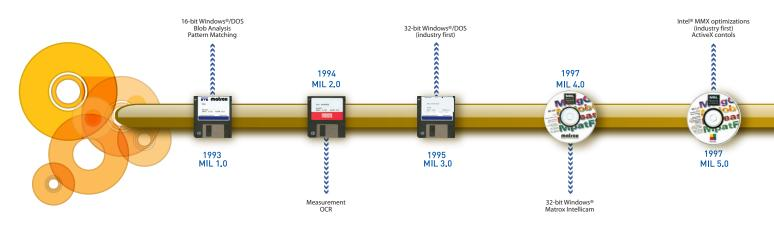
Easily support platforms ranging from smart cameras to HPC clusters via a single consistent and intuitive API

Obtain live images from the interface of choice through support for analog, Camera Link[°], DVI-D, GigE Vision[°], IEEE 1394 IIDC, RS-422/LVDS, and SDI transmission formats

Maintain flexibility and choice by way of 32-bit and 64-bit Windows $^\circ$ XP / Vista $^\circ$ / 7, and Linux $^\circ$ support

Make the best use of available programming know-how with support for C, C++, C# and Visual Basic^{*} languages

Further increase productivity and reduce development costs by receiving training and assistance from our team of imaging experts



MIL has evolved to meet industry requirements for performance and value.

Overview (cont.)

About MIL development

First released in 1993, MIL has evolved to keep pace with and foresee new industry requirements. It was conceived with an easy-to-use coherent application programming interface (API) that has stood the test of time. MIL pioneered the concept of hardware independence with the same API for different image acquisition and processing platforms. A team of highly-skilled and dedicated computer scientists, mathematicians, software engineers and physicists continue to maintain and enhance MIL.

MIL is developed using recognized industry best practices including peer review, user involvement, and daily builds. Users are asked to evaluate and report on new tools and enhancements, which strengthens and validates releases. Ongoing MIL development is integrated and tested as a whole on a daily basis.



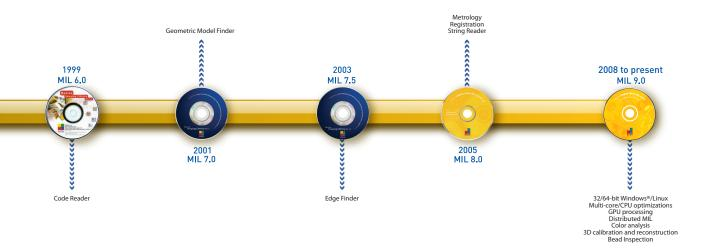
Manual testing performed prior to each release.

About MIL SQA

In addition to the thorough manual testing performed prior to each release, MIL continuously undergoes automated testing during the course of its development. The automated validation suite, consisting of both systematic and random tests, verifies the accuracy, precision, robustness, and speed of image processing and analysis operations. Results, where applicable, are compared against those of previous releases to ensure that performance remains consistent. The automated validation suite runs continuously on hundreds of systems simultaneously, rapidly providing wide-ranging test coverage. The systematic tests are performed on a large database of images representing a broad sample of real-world applications.



Partial set up of continous automated testing



Overview (cont.)

MIL 9 R2 with Processing Pack 2 highlights

Support for Windows[®] 7

New Bead Inspection tool

Enhanced Code Reader tool (4-State/IMB, GS1, etc.)

New histogram-based Color Matching tool

Additional tools for laser-based 3D range finding

New elementary image processing operators

Simplified tool fixturing

New processing-specific examples

Industries served

MIL tools are used to put together solutions for the agricultural, aerospace, automotive, beverage, consumer, construction material, cosmetic, electronic, energy, food, flat panel display, freight, machining, medical device, medical diagnostic, paper, packaging, pharmaceutical, printing, resource, robotics, security, semiconductor, shipping, textile, and transportation industries.



About Matrox Imaging

Founded in 1976, Matrox is a privately held company based in Montreal, Canada. Graphics, Video and Imaging divisions provide leading component-level solutions for commercial graphics, professional video editing and industrial imaging respectively. Each division leverages the others' expertise and industry relations to provide more innovative timely products.

Matrox Imaging is an established and trusted supplier to top OEMs and integrators involved in the manufacturing, medical diagnostic and security industries. The components delivered consist of cameras, interface boards and processing platforms, all designed to provide optimum price-performance within a common software environment.



Image analysis / measurement tools

Field-proven tools


Central to MIL are tools for calibrating, enhancing and transforming images, locating objects, extracting and measuring features, reading character strings, and decoding and verifying identification marks. These tools are carefully developed to provide outstanding performance and reliability, and can be used within a single computer system or distributed across several computer systems.


Pattern recognition

MIL includes two tools for performing pattern recognition: Pattern Matching and Geometric Model Finder. These tools are primarily used to locate complex objects for guiding a gantry, stage or robot, or for directing subsequent measurement operations.

The MIL Pattern Matching tool is based on normalized grayscale correlation (NGC), a classical technique that finds a pattern by looking for a similar spatial distribution of intensity. A hierarchical search strategy lets this tool very quickly and reliably locate a pattern, including multiple occurrences, which are translated and slightly rotated, with sub-pixel accuracy. The tool performs well when scene lighting changes uniformly, which is useful for dealing with attenuating illumination. A pattern can be trained manually or determined automatically for alignment. Search parameters can be manually adjusted and patterns can be manually edited to tailor performance.

The MIL Geometric Model Finder (GMF) tool is based on a patented⁴ technique that uses geometric features (e.g., contours) to find an object. The tool quickly and reliably finds multiple models, including multiple occurrences that are translated, rotated, and scaled with sub-pixel accuracy. GMF locates an object that is partially missing and continues to perform when a scene is subject to uneven changes in illumination; relaxing lighting requirements. A model can be trained manually from an image, obtained from a CAD file or determined automatically for alignment. A model can also be obtained from the MIL Edge Finder tool, where the geometric features are defined by color boundaries and crests or ridges in addition to contours. Physical setup requirements are eased when GMF is used in conjunction with the MIL Calibration tool as models become independent of camera position. GMF parameters can be manually adjusted and models can be manually edited to tailor performance.






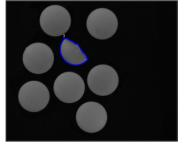
MIL Geometric Model Finder

Feature extraction and analysis

MIL provides a choice of tools for image analysis: Blob Analysis and Edge Finder. These tools are used to identify and measure basic features for determining object presence and location, and for further examining objects.


The MIL Blob Analysis tool works on segmented binary images, where objects are previously separated from the background and one another. The tool, using run-length encoding, very quickly identifies blobs and can measure over 50 binary and grayscale characteristics. Measurements can be used to sort and select blobs. The tool also reconstructs and merges blobs, which is useful when working with blobs that straddle successive images.





MIL Blob Analysis

The MIL Edge Finder tool is well suited for scenes with changing uneven illumination. The tool, using a gradient-based (as well as a Hessian-based) approach, quickly identifies contours (as well as crests or ridges) in monochrome or color images and can measure over 50 characteristics with sub-pixel accuracy. Measurements can be used to sort and select edges. The edge extraction method can be adjusted to tailor performance.



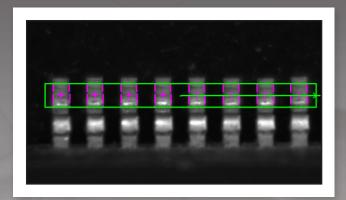
1D and 2D measurements

MIL offers three tools for measuring: Measurement, Bead Inspection and Metrology. These tools are predominantly used to assess manufacturing quality.

The MIL Measurement tool uses the projection of image intensity to very quickly locate and measure straight edges or stripes as well as circles within a carefully defined rectangular region. The tool can make several 1D measurements on edges, stripes and circles, as well as between edges, stripes or circles.

The MIL Bead Inspection tool is for inspecting material that is applied as a continuous sinuous bead, such as adhesives and sealants, or its retaining channel. The tool identifies discrepancies in length, placement and width, as well as discontinuities. The Bead Inspection tool works by accepting a user-defined coarse path (as a list of points) on a reference bead and then automatically and optimally placing search boxes to form a template. The size and spacing of these search boxes can be modified to change the sampling resolution. The allowable bead width, offset, gap and overall acceptance measure can be adjusted to meet specific inspection criteria.

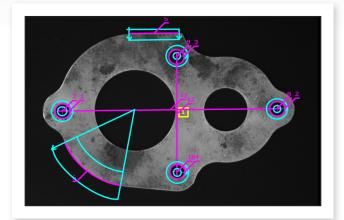
The MIL Metrology tool is intended for 2D geometric dimensioning and tolerancing applications. The tool quickly extracts edges within defined regions to best fit geometric features. It also supports the construction of geometric features derived from measured ones or defined mathematically. Geometric features include arcs, circles, points, and segments. The tool validates tolerances based on the dimensions, positions, and shapes of geometric features. The tool's effectiveness is maintained when subject to uneven changes in scene illumination, which relaxes lighting requirements. The expected measured and constructed geometric features, along with the tolerances, are kept together in a template, which is easily repositioned using the results of other locating tools. This along with the use of the MIL Calibration tool enables templates to be independent of camera position.



MIL Measurement



MIL Bead Inspection




MIL Metrology


7

Color analysis

MIL includes tools to help identify parts, products and items using color, assess quality from color, and isolate features using color. The MIL Color Distance tool reveals the extent of color differences within and between images. The MIL Color Projection tool separates features from an image based on their colors and can also be used to enhance color to grayscale conversion for subsequent analysis using other grayscale tools. The MIL Color Matching tool determines the best matching color from a collection of samples for each region of interest within an image. A color sample can bespecified either interactively from an image — with the ability to mask out undesired colors — or using numerical values. A color sample can be a single color or a distribution of colors (i.e., histogram). The color matching method and the interpretation of color differences can be manually adjusted to suit particular application requirements. The MIL Color Matching tool can also match each image pixel to color samples to segment the image into appropriate elements for further analysis using other tools.



MIL Color Analysis (matching)



07-0

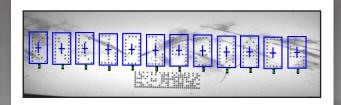
MIL Color Analysis (separation)

Character recognition

MIL provides two tools for character recognition: OCR and String Reader. These tools read character strings that are engraved, etched, marked, printed, punched or stamped on surfaces.

The MIL OCR tool utilizes a template matching method to very quickly read a string with a known number of evenly spaced characters. Once calibrated, the tool reliably reads strings with consistent character size even if the strings themselves are at an angle. Characters can come from one of the provided MICR E-13B, SEMI M12-92 and SEMI M13-88 fonts or a user-defined font. Character strings can be subject to user-defined grammar rules to further increase recognition rates.

The MIL String Reader tool is based on a sophisticated technique that uses geometric features to quickly locate and read character strings in images where characters are well separated from the background and from one another. The tool handles strings with a known or unknown number of evenly or proportionally spaced characters. It accommodates changes in character angle with respect to the string, aspect ratio, scale, and skew, as well as contrast reversal. Strings can be located across multiple lines and at a slight angle. The tool reads from multiple pre-defined (TrueType[™] and Postscript[™]) or user-defined Latin-based fonts. Also included is a ready-made unified context for automatic number plate recognition (ANPR) that works with any Latin-based license plate. In addition, character strings can be subject to user-defined grammar rules to further increase recognition rates. The tool is designed for ease-of-use and includes String Expert, a utility to help fine-tune settings and troubleshoot poor results.



MIL OCR



Best before end / Meilleur avant fin : 02 2009 13557 21

MIL String Reader

1D and 2D code reading and verification MIL offers Code Reader a fast and dependable tool for locating and reading 1D, 2D and composite identification marks. The tool handles rotated, scaled and degraded codes in tough lighting conditions. It simultaneously reads multiple 1D codes and reads small codes found in complex scenes. The tool can return the orientation, position and size of a code. In addition to reading, the tool also verifies the quality of a code based on the ANSI/AIM and ISO/IEC grading standards.





MIL Code Reader

Registration


MIL has an image registration tool to transform images taken from different vantage points into a unified scene, which would be impractical or impossible to achieve using a single camera. It can also align an image to a reference for subsequent inspection. The tool contends with not only translation, but also with perspective including scale. Alignment to a reference image or to neighboring images is performed with sub-pixel accuracy and is robust to local changes in contrast and intensity. In addition, the tool can be used for super-resolution where a sharper image is created from a series of images taken from roughly the same vantage point, which is useful for dealing with mechanical vibration.

2D calibration


Calibration is a routine requirement for imaging. MIL includes a 2D calibration tool to convert results (i.e., positions and measurements) from pixel to real-world units and vice-versa. The tool can compensate results and even an image itself for camera lens and perspective distortions. Calibration is achieved using an image of a grid or chessboard, or just a list of known points.



MIL Registration




MIL 2D Calibration




3D calibration and reconstruction¹


MIL provides 3D calibration tools for pinpointing a camera, measuring features and locating an object in 3D space. With these tools, MIL can make the necessary adjustments when the work plane is at a known place that is different from the calibration plane. MIL can also be used to position an object of known geometry and dimension or a known feature using a monocular or stereoscopic imaging setup respectively. These techniques enable vision-based robot guidance.

Also included in MIL are tools for laser-based 3D reconstruction. For such 3D scanning systems, MIL provides mechanical and measurement flexibility by relaxing camera-laser setup constraints. MIL can be used to generate the calibrated depth map of a surface or the fully calibrated 3D cloud of points of an object for subsequent analysis. Included in MIL are functions to compute 3D statistics like maximum deviation and volume. MIL can even work directly with the elevation data produced by third-party 3D ranging cameras.



MIL for 3D profiling

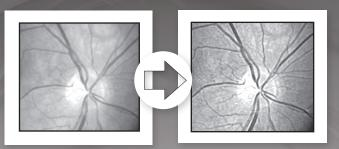




MIL for robot guidance

Image processing primitives

A professional imaging toolkit must include a complete set of operators for enhancing and transforming images, and for retrieving statistics in preparation for ensuing analysis. MIL includes an extensive list of fast operators for arithmetic, Bayer interpolation, color space conversion, de-interlacing, spatial and temporal filtering, geometric transformations, histogram, logic, LUT mapping, morphology, projection, segmentation, and thresholding. MIL also provides a tool that quickly extracts a laser line from an image to generate the depth map of an object.





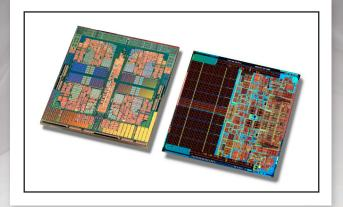
MIL Image Processing

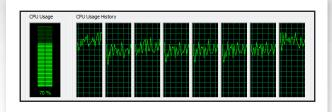
Compression/decompression

MIL provides image compression/decompression for optimizing storage and transmission requirements. It supports the JPEG and JPEG2000 standards in both lossy and lossless modes. MIL saves and loads compressed images stored individually using the JPG and JP2 file formats respectively or as a sequence using the AVI (Audio Video Interleave) file format. The compression parameters can be adjusted to achieve different compression factors versus image quality.

Fully optimized for speed

MIL image processing and analysis operations are optimized by Matrox to take full advantage of Streaming SIMD Extensions (SSEx) instructions, as well as multi-core CPU and multi-CPU system architectures, to perform at top speed. MIL automatically dispatches operations across the number of processor cores needed to achieve maximum performance. Alternatively, it gives programmers control over the number of processor cores assigned to perform a given operation. MIL also totally exploits the parallel computing power in today's graphics processor unit (GPU) to offload from the host CPU and accelerate arithmetic, Bayer interpolation, color space conversion, spatial and temporal filtering, geometric transformation, LUT mapping, morphology, and thresholding operations¹. In addition, MIL is able to offload from the host CPU and even accelerate certain image processing operations when used with Matrox processing hardware with ASIC or FPGA technology.





MIL takes full advantage of AMD (left) and Intel® (right) multi-core CPU and multi-CPU architectures.

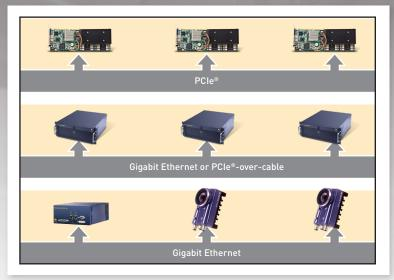


MIL totally exploits the computing power of GPUs such as the AMD FireStream[™].

Distributed MIL

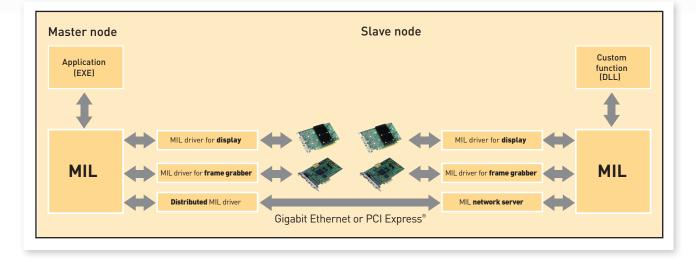
Coordinate and scale performance outside the box MIL has the ability to remotely access and control image capture, processing, analysis, display, and archiving. This Distributed MIL functionality gives the means to scale an application beyond a single computer and make the most of modern-day, high-performance computing (HPC) clusters for industrial imaging applications. The technology can also be used to control and monitor several PCs and smart cameras deployed on a factory floor. Distributed MIL simplifies

distributed application development by providing a seamless method to dispatch MIL (and custom) commands, transfer data, send and receive event notifications (including errors), mirror threads and perform function callback across systems. It offers low overheads and efficient bandwidth usage, even allowing slave nodes to interact with one another without involving the master node. Distributed MIL also gives developers the means to implement load balancing and failure recovery.



MIL can easily and efficiently be distributed across HPC clusters and multiple PC/smart camera installations.

Distributed MIL architecture



Prototype

Interactive tools

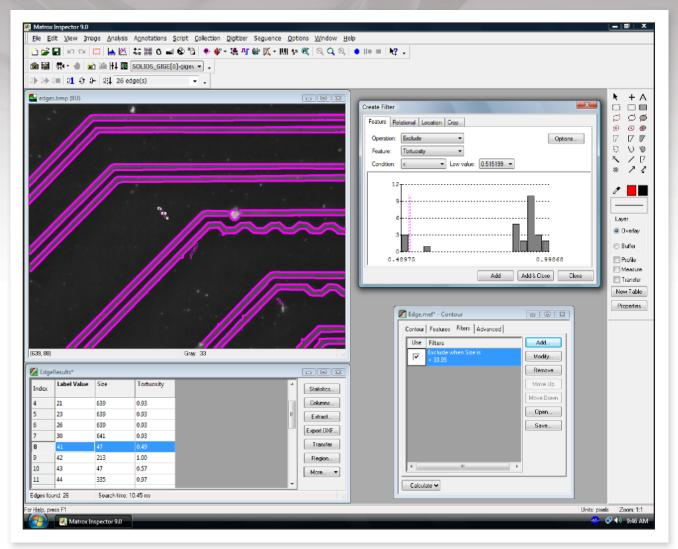
MIL comes with a set of interactive tools to help assess application feasibility and create a prototype. These interactive tools also further enhance the productivity of application developers.

Matrox Inspector

Bundled with MIL is Matrox Inspector, an integrated imaging environment for 32-bit Windows[®]. Matrox Inspector provides an easy-to-use interface with point-and-click access to MIL image capture, processing, analysis, and archiving operations.

In addition to displaying images, Matrox Inspector presents processing and analysis results as tables and/or graphs, including trend and distribution, which are useful for tuning operation settings. Results can be shared with other Windows^{*} applications, such as Microsoft^{*} Excel^{*}, for further analysis and reporting. The application also gives users with the ability to benchmark operations for accuracy and repeatability. In addition to making annotations, users can draw into images to perform measurements as well as touch-up and manually segment images. Matrox Inspector works with individual images or timed sequences of images stored in MIL-supported formats as well as DICOM.

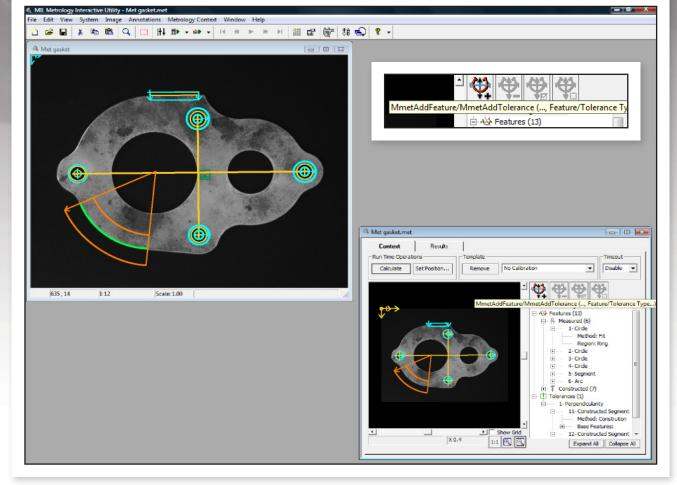
Matrox Inspector also incorporates a rich scripting environment. MIL developers can record a sequence of manual operations in a script and easily apply it to a series of images. Scripts can be created in Microsoft[®] Visual Basic[®] for Applications (VBA) or 'C'-like programming languages. Users can troubleshoot scripts using an integrated debugger.



Matrox Inspector integrated imaging environment.

Prototype (cont.)

Additional processing and analysis utilities MIL includes a collection of interactive Windows^{*}-based utilities for each key image processing and analysis tool. Intended for configuration and experimentation, each tool supports live image capture and processing as well as file I/O for individual or sequences of images. Tooltips over dialog controls provide a convenient cross-reference to actual MIL function calls.



MIL includes interactive utilities for configuration and experimentation.

Prototype (cont.)

Matrox Intellicam

MIL features the Matrox Intellicam image capture and frame grabber configuration utility. This Windows[®]-based program lets users interactively configure Matrox image capture hardware for a variety of image sources or simply try one of the numerous ready-made interfaces available from Matrox Imaging.

| Available Digitizer Configuration Format | | |
|---|---|-----|
| Camera Link | Solios CL Medium 01 | |
| | Exposure Signal Grab Mode Sync. Signal Digital Synchro. Other Overview Camera Video Signal Video Timing Pixel Clock | 100 |
| | Valid Signal Source | |
| | Use LVAL/FVAL from Camera Advanced | |
| Browse Clear DCF Files | Settings | |
| | Vertical timing: Non-Interfaced | |
| ОК | Pixel clock frequency: 20.0000 MHz | |
| | Cameral Link Settings Image size X: 1024 🖉 Delay X: 0 📺 | |
| | Image size Y: 1024 💭 Delay Y: 0 | |
| | | |
| Solios CL Medium 01 | | |
| | | |
| xposure Signal Grab Mode Sync. Signal Digital Synchro. Dverview Camera Video Signal Video Timing Pix | Solios1 | |
| Camera Camera Link Configuration Tap Configuration | Overview Camera Video Signal Video Timing Pixel Clock | |
| Configuration Type | Exposure Signal Grab Mode Sync. Signal Digital Synchro. Other | |
| medium 💌 | Timer 1 Timer 2 Timer 1 Advanced Timer 2 Advanced | |
| Camera Mode 4 Taps 8 Bits | Generation Mode: On Tringer Event | |
| 0 31 63 | Format: OPTO | |
| | Exposure Signal Info | |
| | Polarity: Pos. Edge Trig. Polarity: Pos. Edge Trig. | |
| | | |
| | Pulse 1 (sec clk) Pulse 2 (sec clk) | |
| iolios CL Medium 01 | Pulse: 1 1 Pulse: 1 1 | |
| cosure Signal Grab Mode Sync. Signal Digital Synchro. | Delay: 4 4 Delay: 4 4 | |
| Overview Camera Video Signal Video Timing Pic | | |
| Camera Camera Link Configuration Tap Configuration | | |
| X: 2 × X: 1 × | | |
| Y: 2 - Y: 1 - | 4 4 4 | |
| Tap orders and directions: | Exposure Clock | |
| | Type: Clock Generator Base clock frequency: | |
| £ 2 | Division factor: Base Clock / 1 1.0000 Hz | |
| | | |
| | On Solios 🖉 🔾 🖶 | |
| | | |
| £ 2 | | |
| | | |

Matrox Intellicam image capture and frame grabber configuration utility.

Develop

Complete application development environment

In addition to image processing, analysis and archiving tools, MIL includes image capture, annotation and display functions, which form a cohesive API. The API and accompanying utilities are recognized, by the large installed base of users, as helping to facilitate and accelerate application development.

Portable API

The MIL C API is not only intuitive and straightforward to use but it is also portable. It allows applications to be easily moved from one supported video interface or operating system to another, which provides platform flexibility and protects the original development investment.

.NET development

Included in MIL is a low-overhead API layer for developing Windows^{*} applications within the .NET Framework using managed Visual Basic^{*} and Visual C#^{*} code.

Simplified platform management

With MIL, a developer does not require an in-depth knowledge of the underlying platform. MIL is designed to deal with the specifics of each platform and provide simplified management (e.g., hardware detection, initialization, and buffer copy). MIL gives developers direct access to certain platform resources such as the physical address of a buffer. MIL also includes debugging services (i.e., function parameter checking, tracing and error reporting), as well as configuration and diagnostic tools.

| 🗉 🚞 General | Default System | | | | |
|--|---|--------------------------------------|------------|---------------|---------------|
| Information Default Values | System Type: | Matrox SoliosGigE | | | - |
| Libraries Non-paged Memory | Device Number: | GPU Host Matrox SoliosGigE | | | |
| 🖃 🚞 Utilities | Digitizer for current | Digitizer for current default system | | | |
| MIL Benchmarks Buffer and Display format | Format (DCF): | gigevision_currentstate | e.dcf | | • |
| Matrox Scrutinizer | Device Number: | M_DEV0 - | | | |
| Solios FPGA Solios GigE | Display for current | default system | | | |
| Solids GgE Locations Information Temporary License Company Nativaread Settings Copdates Settings Notifications Download Manager | Display Type: Format (VCF): | MIL/ActiveMIL Window | | | • • |
| | Device Number: | M_DEFAULT - | | | |
| | Image Band: (a) Mon | ochrome (1 Band) | Color (3 E | (ande) | |
| | Size: © 512 * 512 © 640*480 © 768*576 @ 640 * 494 | | | | |
| Troubleshooting Troubleshooting | | | [| Get size from | m default DCF |
| | | | | | |
| | | | | | |
| | | | | | Apply |

MIL configuration and diagnostic tool.

Designed for multi-tasking

MIL supports multi-processing and multi-tasking programming models: multiple MIL applications not sharing MIL data or a single MIL application with multiple threads sharing MIL data. It provides mechanisms to access shared MIL data and ensure that multiple threads using the same MIL resources do not interfere with each other. MIL also offers platform-independent thread management for enhancing application portability.

Supported data formats

MIL can manipulate data, such as monochrome images, stored in 1, 8, 16, and 32-bit integer, as well as 32-bit floating point formats. MIL can also handle color images stored in packed or planar RGB/YUV formats. Included are commands for efficiently converting between data types.

Develop (cont.)

Flexible and dependable image capture

There have never been so many ways of transmitting video: analog, Camera Link[®], DVI-D, GigE Vision[®], IEEE 1394 IIDC, LVDS, RS-422, SDI and USB. MIL supports all these interfaces either directly through Matrox Imaging or third-party hardware, or by working in tandem with a third-party SDK. MIL works with images captured from virtually any type of color or monochrome source including standard, high-resolution, high-rate, frameon-demand cameras, line scanners, slow scan, and custom designed devices.

For greater determinism and the fastest response, MIL provides multi-buffered image capture control performed in the operating system's kernel mode. Image capture is secured for frame rates measured in the thousands per second even when the host CPU is heavily loaded with tasks such as HMI management, networking, and archiving to disk. The multi-buffered mechanism supports callback functions for simultaneous capture and processing even when the processing time occasionally exceeds the capture time.

Saving and loading images

MIL supports the saving and loading of individual images or sequence of images to/from disk. Supported file formats are AVI (Audio Video Interleave), BMP (bitmap), JPG (JPEG), JP2 (JPEG2000), native (MIM) and TIF (TIFF), as well as a raw format.

Simplified image display

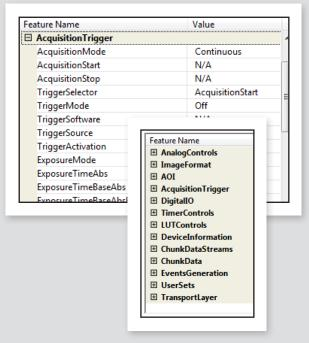
MIL provides transparent image display management with automatic tracking and updating of image display windows at live video rates. MIL also allows for image display in a userspecified window. As well, MIL supports live display of multiple video streams using multiple independent windows or a single mosaic window. Moreover, MIL provides non-destructive graphics overlay, suppression of tearing artifacts and filling the display area at live video rates. All of these features are performed with little or no host CPU intervention when using appropriate graphics hardware.

Support for GigE Vision®

For the GigE Vision[®] interface, MIL provides drivers that take full advantage of the underlying hardware to offer true low CPU usage with

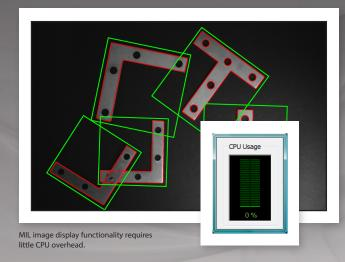


images ready for processing. These drivers coexist with the operating systems networking stack, allowing GigE Vision[®] to share the link with other communication protocols. The drivers follow the GenlCam[™] Standard Features Naming Convention, implementing support for mandatory, recommended and custom features, which enables real camera interchangeability. A feature browser and dedicated read/write functions are also provided to directly manage these features.



MIL provides direct access to GenICam[™] Standard Features.

Develop (cont.)



Simplified image display (cont.)

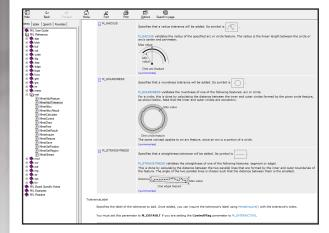
MIL also supports multi-screen display configurations that are in an extended desktop mode (i.e., desktop across multiple monitors), exclussive mode (i.e., monitor not showing desktop but dedicated to MIL display), or a combination. Multi-screen display configurations are achieved using Matrox and/or third-party graphics boards.



MIL can manage image display across multiple monitors.

Image annotation

MIL includes functions for creating image annotations consisting of graphics and text. Developers can apply custom annotations or display the results of image processing and analysis operations superimposed on an image. Documentation, examples, and video tutorials MIL's online help provides developers with comprehensive and easy-to-find documentation. The online help can even be tailored to match the environment in use. An extensive set of example programs and video tutorials allow developers to quickly get up to speed with MIL.



MIL includes comprehensive and easy-to-find documentation.

Application deployment

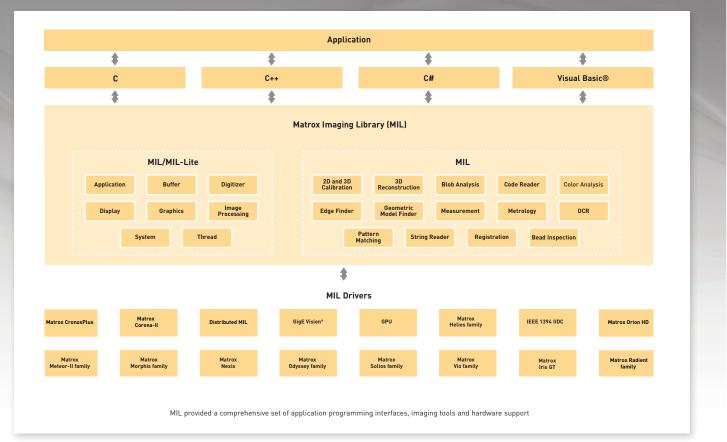
MIL offers a flexible licensing model for application deployment. Only the components required to run the application need to be licensed. License fulfillment is achieved using a hardware token or an activation code. The installation of MIL can even be hidden from the end user.

Develop (cont.)

MIL-Lite

MIL-Lite is a subset of MIL. MIL-Lite features programming functions for performing image capture, annotation, display, and archiving. It also includes fast operators for arithmetic, Bayer interpolation, color space conversion, de-interlacing, temporal filtering, basic geometric transformations, histogram, logic, LUT mapping, and thresholding. MIL-Lite is licensed for both application development and deployment in the presence of Matrox Imaging hardware or a supplemental license.

Software architecture



Training & Support

MIL training

Matrox Imaging regularly offers MIL training courses covering the basic software environment as well as the processing and analysis tools. The trainings are instructor-led and held at Matrox headquarters and select locations worldwide. These trainings consist of interactive lectures with hands-on exercises. Custom trainings, tailored to meet specific needs, are also available to be conducted at a customer's site. By participating in MIL trainings, users get to further increase productivity, reduce development costs and bring applications to market sooner. Refer to the support section at www.matrox. com/imaging for more information.

MIL maintenance program

MIL provides registered users automatic enrollment in the maintenance program for one year. This maintenance program entitles registered users to free software updates and technical support from Matrox Imaging. Registered users have full access to the Matrox Imaging Developers' Forum, an online, moderated community for discussions on all Matrox Imaging products. Just before the expiration of the maintenance program, registered users will have the opportunity to extend the program for another year. For more information, refer to the Matrox Imaging Software Maintenance Programs brochure.



Matrox Imaging regularly holds user trainings.



MIL is backed by an experienced and skilled support group.

Matrox Vision Squad

An experienced and skilled technical support group helps users with installation, interoperability and programming matters. Matrox Imaging also offers the assistance of the Vision Squad. The Vision Squad's knowledgeable staff, working closely with MIL tool developers, helps MIL users quickly assess application feasibility and establish the best strategy for using MIL processing and analysis tools to produce a solution. Services range from providing advice to delivering a proof-of-concept imaging application and even its underlying framework.



Environments

Supported environments

| IDE \ OS | 32-bit Windows [®] XP ^{4,5} | 32-bit Windows [®] Vista ^{°6} /7 ⁷ | 64-bit Windows [®] XP ^{4,5} /Vista ^{®6} /7 ⁷ | Windows [®] CE 6.0 ² | 32 / 64-bit Linux ⁸ |
|---|---|---|--|---|-----------------------------------|
| Visual [®] C++ .NET 2003 ⁹ | 3 (unmanaged) | - | - | - | - |
| Visual [®] C++ 2005 ¹⁰ / 2008 | 3 (unmanaged) | 3 (unmanaged) | 3 (unmanaged) | 3 (unmanaged) | - |
| Visual [®] C++ 2010 | 3 (unmanaged) | 3 (unmanaged) | 3 (unmanaged) | - | - |
| Visual [®] C# 2005 ¹⁰ / 2008 | 3 (managed) | 3 (managed) | 3 (managed) | 3 (managed) | - |
| Visual [®] C# 2010 | 3 (managed) | 3 (managed) | 3 (managed) | - | - |
| Visual [®] Basic [®] 2005 ¹⁰ / 2008 | 3 (managed) | 3 (managed) | 3 (managed) | 3 (managed) | - |
| Visual [®] Basic [®] 2010 | 3 (managed) | 3 (managed) | 3 (managed) | - | - |
| GNU Compiler Collection ¹¹ | - | - | - | - | 3 |
| | | | | | |

Order

MIL 9 Development Toolkits

| Part number | Description |
|----------------------------------|--|
| MIL 9 WIN P U | MIL 9 development toolkit for 32-bit/64- bit Windows [®] XP / Vista [®] / 7. Includes DVD with MIL, ONL, Intellicam, Inspector (32-bit), Matrox display drivers and on-line documentation. Also includes one (1) perpetual license USB hardware key. |
| MIL 9 WIN P P | MIL 9 development toolkit for 32-bit/64- bit Windows [®] XP / Vista [®] / 7. Includes DVD with MIL, ONL, Intellicam, Inspector (32-bit), Matrox display drivers and on-line documentation. Also includes one (1) perpetual license parallel hardware key. |
| MIL 9 LNX | MIL 9 development toolkit for 32-bit/64-bit Linux [*] . Includes DVD with MIL, ONL (32-bit) and on-line documentation. Also requires MIL9WINPU. |
| MIL 9 WINCE6 | MIL 9 development toolkit for Windows [®] CE 6.0 running on Matrox Iris GT smart camera. Includes DVD with MIL and on-line documentation. |
| Note: 50% education affiliation. | al discount for MIL 9 WIN with proof of institutional |

MIL-Lite 9 Development Toolkits Part number Description MIL-Lite 9 development toolkit for 32-bit/64-bit Windows[®] XP/Vista[®]/7. MIL LITE 9 WIN Includes DVD with MIL-Lite, Intellicam, Matrox display drivers and on-line documentation. MIL LITE 9 LNX MIL-Lite 9 development toolkit for 32-bit/64-bit Linux[®]. Includes DVD with MIL-Lite and online documentation. Also requires MILLITE9WIN. Note: A MIL-Lite 9 supplemental license key is required to use JPEG/ NGCA MILE LICE 3 Supplemental Incents of B require to data 1 EC/ JPEG2000 compression/decompression, GigE Vision² / IEEE 1394 IIDC interface on third-party hardware, Distributed MIL or GPU processing (see MIL-Lite Supplemental Licenses section). Note: 50% educational discount for MIL LITE 9 WIN with proof of institutional affiliation.

MIL/MIL-Lite Maintenance Program

| Part number | Description | | | | |
|-------------------------|---|--|--|--|--|
| development toolkit, it | Included in the original purchase price of the MIL/MIL-Lite 9 development toolkit, it entitles registered users to one year of technical support and access to updates. | | | | |
| MIL MAINTENANCE | One year extension to MIL for Windows [®] XP/Vista [®] /7 and Linux [®] maintenance program per developer. | | | | |
| LTE MAINTENANCE | One year extension to MIL-Lite for Windows [®] XP/Vista [®] /7 and Linux [®] maintenance program. | | | | |
| MIL CE MAINT | One year extension to MIL for Windows [®] CE maintenance program per developer. | | | | |

MIL/MIL-Lite Training

| Part number | Description |
|---|--|
| MIL LITE TRAIN Ask for availability. | "Introduction to the MIL/MIL-Lite Environment" training. 2 day instructor-led training includes a general overview of MIL/MIL-Lite, explains how to set up a development environment, and covers the basics of managing image buffers, image capture and display. Visit www. matrox.com/imaging/training for more information. |
| MIL PROC TRAIN Ask for availability. | "Matrox Imaging Library (MIL) Processing" training. 3-day instructor-led intensive training explains how to select the best image processing tools for an application and demonstrates how to use them to their full potential. Students will have an opportunity to discuss the specifics of their project with MIL developers. Visit www.matrox.com/imaging/training for more information. |
| MIL ALL TRAIN Ask for availability. | "Introduction to the MIL/MIL-lite Environment" and "MIL Processing" 5-day instructor-led training. Visit www. matrox.com/imaging/training for more information. |

Order

MIL 9 Run-Time Licenses / MIL-Lite 9 Supplemental Licenses

| Part number | Description |
|-------------------------|--|
| Software License Keys | |
| M9 RT x x x x x x x 000 | MIL 9 run-time software license key. The user must supply lock code obtained from MIL License Manager application/page. This unique lock code identifies the target computer system and MIL package(s) to license. Note: Place 0 in appropriate field (i.e., x) if package is not required." |
| M9 RT A x x x x x x 000 | MIL image analysis package. Includes Image Processing, Bead Inspection, Blob Analysis, Measurement and Calibration modules. |
| M9 RT M x x x x x x 000 | MIL machine vision package. Includes Image Processing, Bead Inspection, Blob Analysis, Pattern Matching (NGC-based), Measurement and Calibration modules. |
| M9RT x I x x x x x 000 | MIL identification package. Includes OCR and Code Reader modules. |
| M9RT x C x x x x x 000 | MIL String Reader package. |
| M9RT x 2 x x x x x 000 | Both M9RTxlxxxxx000 and M9RTxCxxxxx000. |
| M9 RT x x J x x x x 000 | MIL/MIL-Lite image compression package. Includes JPEG and JPEG2000 codecs. |
| M9 RT x x T x x x x 000 | MIL/MIL-Lite GPU Processing package. Requires appropriate additional package(s) if used with MIL (i.e., not required for MIL-Lite). |
| M9 RT x x B x x x x 000 | Both M9RTxxJxxxx000 and M9RTxxTxxxx000. |
| M9 RT x x x G x x x 000 | MIL Geometric Model Finder package. |
| M9 RT x x x E x x x 000 | MIL Edge Finder package. |
| M9 RT x x x 2 x x x 000 | Both M9RTxxxGxxx000 and M9RTxxxExxx000. |
| M9 RT x x x x S x x 000 | MIL/MIL-Lite interface package. (GigE Vision [*] and IEEE 1394 IIDC). Required if using a third-party NIC or IEEE 1394 adaptor. |
| M9 RT x x x x D x x 000 | Distributed MIL/MIL-Lite package for master or slave node. |
| M9 RT x x x x B x x 000 | Both M9RTxxxxSxx000 and M9RTxxxx- Dxx000. |
| M9 RT x x x x x R x 000 | MIL Registration package. |
| M9 RT x x x x x 3 x 000 | MIL 3D calibration and reconstruction package. |
| M9 RT x x x x x 2 x 000 | Both M9RTxxxxRx000 and M9RTxxxx3x000. |
| M9 RT x x x x x x Y 000 | MIL Metrology package. |
| M9 RT x x x x x X Q 000 | MIL Color Analysis package. |
| M9 RT x x x x x x B 000 | Both M9RTxxxxxXY000 and M9RTxxxxxQ000. |
| M9 RT M 2 B 2 B 2 B 000 | All MIL packages. |

MIL 9 Run-Time Licenses / MIL-Lite 9 Supplemental Licenses

| | Part number | Description | | |
|--|--------------------------|---|--|--|
| | Hardware ID Keys | | | |
| | MIL RT ID + U | MIL/MIL-Lite run-time USB hardware fingerprint and license storage. Replaces Matrox Imaging hardware as fingerprint used to generate unique system code. M9RTxxxxxx000 still required. | | |
| | MIL RT ID + P | MIL/MIL-Lite run-time parallel hardware fingerprint and license storage. Replaces Matrox Imaging hardware as fingerprint used to generate unique system code. M9RTxxxxxx000 still required. | | |
| | Hardware License Keys | | | |
| | M9RT x x x x x x x 000 U | Pre-programmed MIL/MIL-Lite run-time USB hardware license key that enables appropriate package(s) (see Software License Keys for available selections). Alternative to M9RTxxxxxx000. | | |
| | M9RT x x x x x x x 000 P | Pre-programmed MIL/MIL-Lite run-time parallel hardware license key that enables appropriate package(s) (see Software License Keys for available selections). Alternative to M9RTxxxxxx000. | | |

- Endnotes:

 Only under Windows^{*}.
 With Matrox Iris GT only.
 Protected by U.S. Patents 7,027,651; 7,319,791; 7,327,888.
 Qualified using Windows^{*} XP Professional with Service Pack 2. Other editions including Windows^{*} Server 2008 R2 may be supported.
 Also requires .NET Framework 2.0 or later.
 Qualified using Windows^{*} Vista^{*} Business edition with Service Pack 1. Other editions including Windows^{*} Server 2008 R2 may be supported.
 Qualified using Windows^{*} Professional. Other editions including Windows^{*} Server 2008 R2 may be supported.
 Qualified with Red Hat Enterprise Linux 6, SUSE Linux Enterprise 11 with Service Pack 1 and Ubuntu 10.04 LTS.
 With Service Pack 1 and Service Pack 1 Update.
 With Service Pack 1 and Service Pack 1 Update.

 With version supported by qualified distributions.

Corporate headquarters: Matrox Electronic Systems Ltd. 1055 St. Regis Blvd. Dorval, Quebec H9P 2T4 Canada Tel: +1 (514) 685-2630 Fax: +1 (514) 822-6273

For more information, please call: 1-800-804-6243 (toll free in North America) or (514) 822-6020 or e-mail: imaging.info@matrox.com or http://www.matrox.com/imaging



All trademarks by their respective owners are hereby acknowledged. Matrox Electronic Systems Ltd. reserves the right to make changes in specifications at any time and without notice. The information furnished by Matrox Electronic Systems, Ltd. is believed to be accurate and reliable. However, no responsibility license is granted under any patents or patent rights of Matrox Electronic Systems Ltd. Windows and Microsoft are trademarks of Microsoft Corporation. © Matrox Electronic Systems, 2008-2011. 2012-03-20. \$IE-4914-B